



# ON A GREEN WISSION

soil

construction waste

green waste

wood chips



sand & gravel

recycling



stones



compost

















#### **OPTIONS**



Ripped belt for feeder or fine fraction



Special lacquering



Abrasion plates for the feeder



Hydraulic stone grid with slide



Remote control



Hydraulic support leg (requires remote control)



Permanent drum magnet with slide



Outer wire screens optional 2 to 80 mm



Bisection of the inner trommel approx. 75 x 75 mm



Extended conveyor belt for middle fraction



Inner wire screens optional 2 to 80 mm



Rip blades

Extended conveyor belt for coarse fraction

#### **MORE OPTIONS**



different trommels:

- conic
- single
- and more



Reversible cooler for hydraulic oil cooler incl. reverse control and reversible cooler for diesel engine



Roof for double trommel and cleaning brush



accessory shoe (inhouse transport, do not use on public roads)



TopSpin PreCleaner



Flood lamps



Additional connector for hydraulic connection



#### **TECHNICAL DESCRIPTION 1**

Base frame:

longitudinal beam: double T-profile steel,

height approx. 300 mm

chassis: 2 x 9 t Leaf spring axles by

Gigant

underrun and side

protection

tires: 4 x 385 / 55 R 22,5

brake: two circuit compressed air

breaks with ABS

lighting: LED light strip,

marker lights are flashing

Remodeling on 25 km/h- axle possible

Feeder:

cubage: 5.5 m³ loading height: 3,120 mm loading length: 3,650 mm

Feeding belt:

belt width: 1.000 mm belt length: 3.600 mm belt type: plain speed: adjustable profile belt: optional

Double trommel:

surface:

inner: 15.7 m<sup>2</sup> outer: 16.0 m<sup>2</sup>

drum diameter: 1,500 mm (inner) drum diameter: 2,000 mm (outer)

drum length: 4,200 mm

trommel drive: direct over chain and chain

wheel

Mesh sizes:

inner: 80 x 170 mm (standard) outer: exchangeable wire screens,

2 - 80 mm

screen change function by means of remote

control

Cleaning brush:

diameter: 500 mm, with own drive

Conveyor belt fine fraction:

belt width: 650 mm

hydraulic foldable

drop off side: left

drop off height: approx. 3,300 mm

Belt beneath double trommel, fine fraction

belt width: 1,100 mm

Conveyor belt middle fraction:

belt width: 650 mm

hydraulic foldable

drop off side: right

drop off height: approx. 2,300 mm (standard)

approx. 3,300 mm

(extended conveyor belt)

Conveyor belt coarse fraction:

belt width: 800 mm

hydraulic foldable

drop off side: rear

drop off height: approx. 2,140 mm (standard)

approx. 3,000 mm

(extended conveyor belt)

Screen material:

sand, saw dust, wood chips, compost, soil, coal and cinder, construction waste and recycling materials,

stones and gravel sand

3 fractions:

fine fraction: 2 - 80 mm, on demand middle fraction: 2 - 80 mm up to 170 mm coarse fraction: ex 170 mm (standard)

Remodeling to 2 product trommel possible:

shortened inner trommel, omission of belt of coarse product shortened inner trommel, omission of middle product, widened & extended conveyor of coarse product

4.500 x 1.000 mm

single trommel, omission of middle product, widened & extended conveyor of coarse product 4.500 x 1.000 mm



#### **TECHNICAL DESCRIPTION 2**

#### Chassis options:



On wheels (standard)



Track drive (requires remote control Maxi)



On skids

#### Drive concept:

#### diesel-hydraulic

diesel engine: CATERPILLAR C3.6 74,5 kW

2.400 U/m.

emission std.: EU stage V / EPA / CARB

Tier 4 Final

drive: Oilpumps & oilmotors tank capacity: 200 I / 20 I AdBlue

#### diesel-electric

emission std.: EC-NRMM Stage III B drive: Current synchron generator

& electric motors

tank capacity: 200 I

external power supply possible (depending on country specific current / in combination with diesel-

electric or electric drive)

#### electric

connected load: approx. 50 kVA

Weight: approx. 15,000 kg

(standard equipped machine)

#### Pulling device:

drawbar eye Ø 50 mm, according to ISO 1102

#### Dimensions:

#### **Transportation:**

Standard ext. conveyor belt length: 10.455 mm height: 3.950 mm 3.980 mm width: 2.550 mm 2.550 mm

#### Service:

Standard ext. conveyor belt

length: 12.113 mm 13.568 mm width: 11.038 mm 11.038 mm height: 3.950 mm 3.950 mm

**Capacity:** 20 – 120 m<sup>3</sup>/hour,

depending on condition of material,

mesh size and feeding

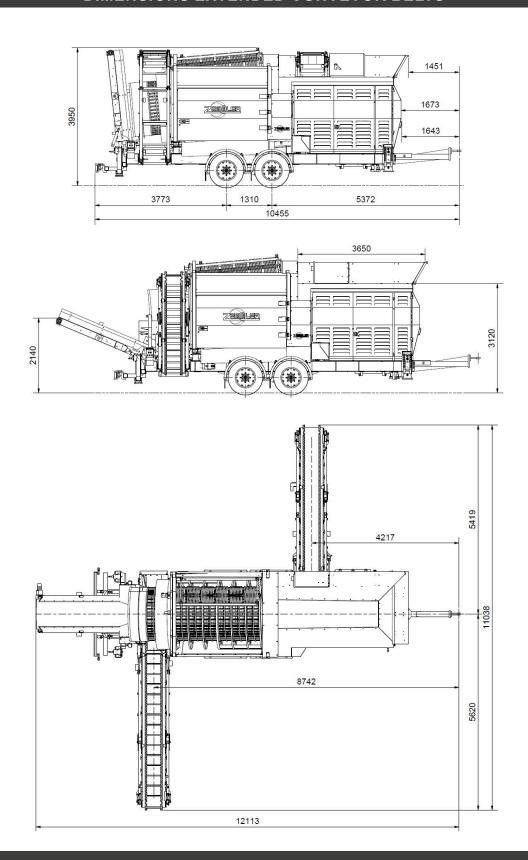
#### Colour / Coats:

polyurethane one-coat topcoat

silo, engine cover and side covers: RAL 6001 green chassis, screening drum: RAL 7022 umbra grey conveyor belt frame: hot galvanized

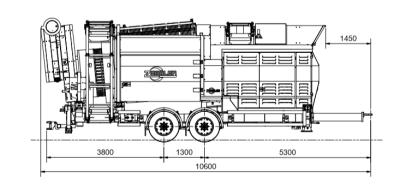


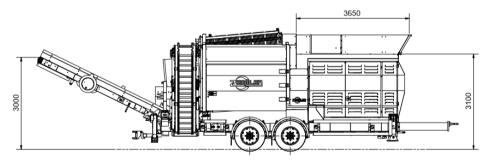
### **DIMENSIONS EXTENDED CONVEYOR BELTS**

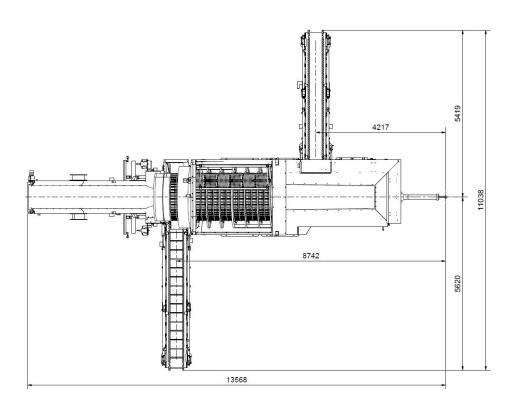




### **DIMENSIONS EXTENDED CONVEYOR BELTS**









### **DIMENSIONS EXTENDED CONVEYOR BELTS**

